# Palafitte design Lucidi Pevere, 2009

**Use**: modular leisure furniture set for home interiors and public spaces **Structure**: plywood frame with elements of metal profiles

**Seat:** down or fibre and cut foam filling (Attention! Seat cushions require regular fluffing up to restore their original look)

**Backrest**: down or polyester fibre and cut foam (Attention! Backrest cushions require regular fluffing up to restore their original look)

Loose cushions: down

**Base:** solid oak or beech wood legs, available in the Comforty solid wood collection colours as standard.

 optional, at additional charge: legs varnished in the RAL palette colours

#### **ADDITIONAL INFORMATION:**

- colour selection for seat cushion piping (piping II) available
- modules can be connected at factory or left loose; upon placing your order please indicate which elements of the configuration are to be connected

- choice of lumbar cushions is obligatory according to the scheme for each module
- modules can be connected at factory or left loose; upon placing your order please indicate which elements of the configuration are to be connected

**Additional accessories available:** shelf, blanket rack added to module B and E, coffee table

Our selection of finishings and fabrics is available from www.comforty.pl/probnik,

Comforty showrooms and our authorised representatives.

#### **Additional option**



Fabric Fabric

Natural Synthetic

#### Additional wooden surface finishing types at additional charge (not subject to discount):

Group Type

туре

semi matt: RAL colour

#### Additional loose cushions

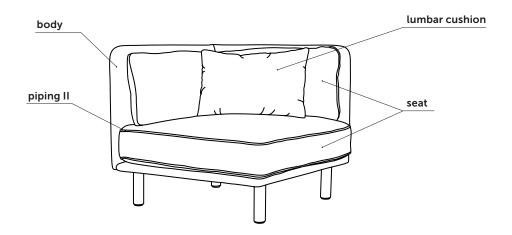
Dimensions

 $32 \times 53$  cm fibre / cut foam

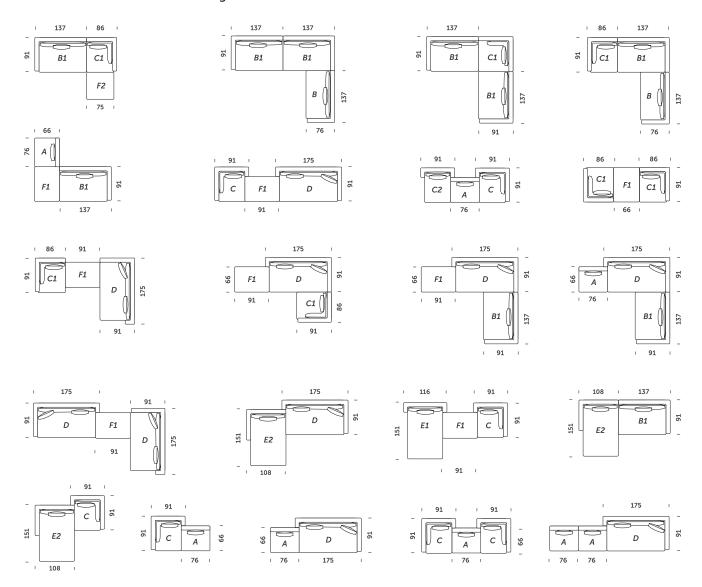
32 x 53 cm down



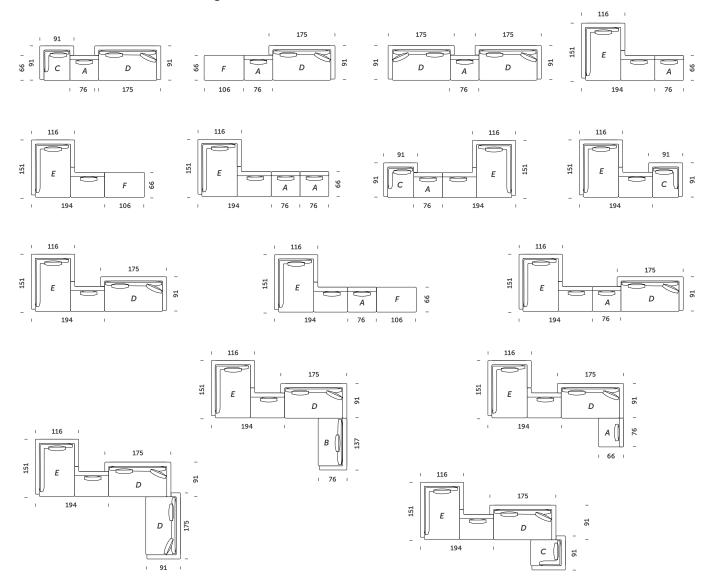
#### Palafitte fabric combination



### Available Palafitte module configurations:

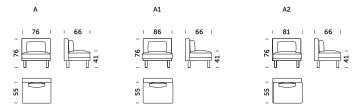


### Available Palafitte module configurations:

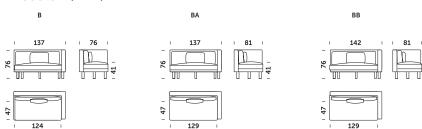


# Palafitte design Lucidi Pevere, 2009

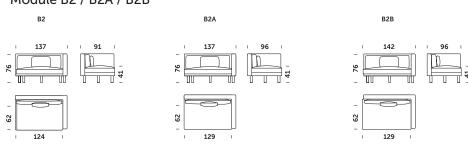
#### Module A / A1 / A2



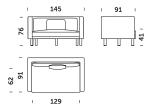
#### Module B / BA / BB



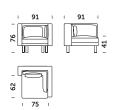
## Module B2 / B2A / B2B



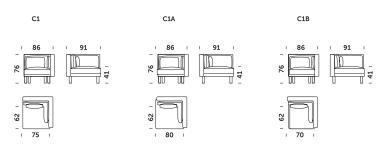
#### Module B3



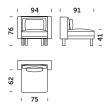
#### Module C



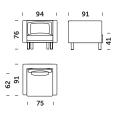
# Module C1 / C1A / C1B



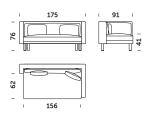
### Module C2



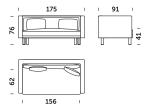
## Module C3



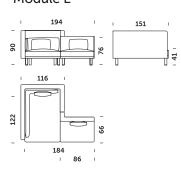
# Module D



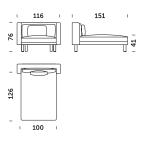
### Module D1



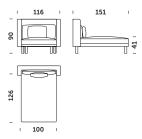
#### Module E



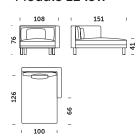
# Module E1 low



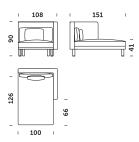
### Module E1 high



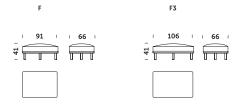
#### Module E2 low



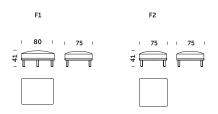
### Module E2 high



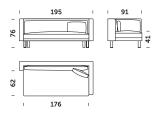
## Module F / F3



### Module F1 / F2

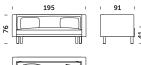


### Module G



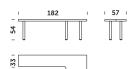
# Palafitte design Lucidi Pevere, 2009

### Module G1





**Shelf** Available only for E and G module combinations



### Hanger



Palantte design Lucidi Pevere, 2009
Dimensions
145 x 85 x h25 cm
<u>~</u> 145   85
Dimensions
145 x 85 x h33 cm
Dimensions
120 x 80 x h25 cm
<u>\$</u> <u>120   80  </u>
Dimensions
120 x 80 x h33 cm
Dimensions
80 x 80 x h25 cm
<u></u>
Dimensions
80 x 80 x h33 cm
. 80 80 .

